

Installation Instructions This guide covers the following:

14845

www.perma-cool.com

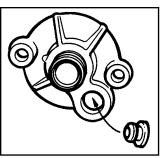
Chevrolet Oil Filter Bypass Relief Valve Plug

IMPORTANT! READ ALL INSTRUCTIONS BEFORE BEGINNING INSTALLATION.

This part is designed to plug factory pressure relief valve in GM V8 engines. The oil filter support base does not need to be removed for installation. The valve and spring will move, allowing the installation of the teflon plug. This plug is designed to be installed only once. Removal will break the holding ridges.

Before inserting plug, scrape the sharp edge from the valve opening (a 1/2" [13mm] drill bit twisted by hand works fine). Remove any chips. Use a hammer handle and in a circular motion,

firmly push plug into place.



For additional accessories or replacement parts visit www.perma-cool.com

Installation

Instructions

This guide covers the following:

14845

© 2014 Perma-Cool

300032, rev. 3 Rev Date: 11132013

300032, rev. 3

Rev Date: 11132013



Installation Instructions This guide covers the following:

14845

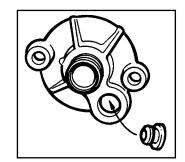
www.perma-cool.com

Chevrolet Oil Filter Bypass Relief Valve Plug

IMPORTANT! READ ALL INSTRUCTIONS BEFORE BEGINNING INSTALLATION.

This part is designed to plug factory pressure relief valve in GM V8 engines. The oil filter support base does not need to be removed for installation. The valve and spring will move, allowing the installation of the teflon plug. This plug is designed to be installed only once. Removal will break the holding ridges.

Before inserting plug, scrape the sharp edge from the valve opening (a 1/2" [13mm] drill bit twisted by hand works fine). Remove any chips. Use a hammer handle and in a circular motion, firmly push plug into place.



For additional accessories or replacement parts visit www.perma-cool.com

© 2014 Perma-Cool

300032, rev.3 Rev Date: 11132013



www.perma-cool.com

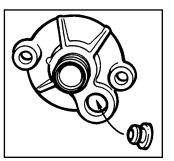
Chevrolet Oil Filter Bypass Relief Valve Plug

IMPORTANT! READ ALL INSTRUCTIONS BEFORE BEGINNING INSTALLATION.

This part is designed to plug factory pressure relief valve in GM V8 engines. The oil filter support base does not need to be removed for installation. The valve and spring will move, allowing the installation of the teflon plug. This plug is designed to be installed only once. Removal will break the holding ridges.

Before inserting plug, scrape the sharp edge from the valve opening (a 1/2" [13mm] drill bit twisted by hand works fine). Remove any chips. Use a hammer handle and in a circular motion, firmly public plug into place.

firmly push plug into place.



For additional accessories or replacement parts visit www.perma-cool.com



Installation Instructions This guide covers the following:

14845

www.perma-cool.com

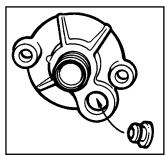
Chevrolet Oil Filter Bypass Relief Valve Plug

IMPORTANT! READ ALL INSTRUCTIONS BEFORE BEGINNING INSTALLATION.

This part is designed to plug factory pressure relief valve in GM V8 engines. The oil filter support base does not need to be removed for installation. The valve and spring will move, allowing the installation of the teflon plug. This plug is designed to be installed only once. Removal will break the holding ridges.

Before inserting plug, scrape the sharp edge from the valve opening (a 1/2" [13mm] drill bit twisted by hand works fine). Remove any chips. Use a hammer handle and in a circular motion,

firmly push plug into place.



For additional accessories or replacement parts visit www.perma-cool.com